The School District of Osceola County Monthly Financial Report 02/28/2024



The School District of Osceola County			Fund Types							
Governmental Balance Sheet	Account									
For the Fiscal Year through 02/28/2024	Number	General	Debt Service	Capital Projects	School Nutrition	Other Federal	CARES Act	Health Insurance	Casualty Loss	Total
		1XX	2XX	3XX	41X	42X	44X	711	712	
ASSETS										
Cash and Cash Equivalents	1110	122,537,521.79	1,160,056.45	295,268,792.04	19,683,220.30	53,661.38	0.00	5,164,101.49	333,501.95	444,200,855.40
Investments	1160	51,707,958.52	28,095,622.28	380,544,956.65	0.00	0.00	0.00	25,549.24	0.00	460,374,086.69
Taxes Receivable	1120	0.00	0.00	0.00	0.00	0.00	0.00	0.00	0.00	0.00
Accounts Receivable	1130	53,423.48	0.00	0.00	0.00	0.00	0.00	1,682,784.37	0.00	1,736,207.85
Interest Receivable	1170	0.00	0.00	0.00	0.00	0.00	0.00	0.00	0.00	0.00
Due from Reinsurer	1180	0.00	0.00	0.00	0.00	0.00	0.00	0.00	0.00	0.00
Deposits Receivable	1210	0.00	0.00	0.00	0.00	0.00	0.00	0.00	0.00	0.00
Due from Other Funds	1140	16,779,299.85	0.00	0.00	0.00	0.00	0.00	1,682,784.37	0.00	18,462,084.22
Due from Internal Funds	1142	220.00	0.00	0.00	0.00	0.00	0.00	0.00	0.00	220.00
Due from Other Agencies	1220	300,386.45	0.00	3,685.09	0.00	1,049,008.17	18,026,229.92	13,103.34	0.00	19,392,412.97
Inventory	1150	3,229,647.71	0.00	0.00	656,678.00	0.00	0.00	0.00	0.00	3,886,325.71
Prepaid Items	1230	0.00	0.00	0.00	0.00	0.00	0.00	0.00	2,468,148.32	2,468,148.32
Capital Assets	1300	0.00	0.00	0.00	0.00	0.00	0.00	3,043,276.52	0.00	3,043,276.52
Total Assets		194,608,457.80	29,255,678.73	675,817,433.78	20,339,898.30	1,102,669.55	18,026,229.92	11,611,599.33	2,801,650.27	953,563,617.68
LIABILITIES AND FUND BALANCES										
LIABILITIES										
Salaries and Benefits Payable	2110	117,395.15	0.00	0.00	16,638.38	0.00	9,576.07	0.00	0.00	143,609.60
Payroll Deductions and Withholdings	2170	5,757,877.39	0.00	0.00	250,358.39	521,866.36	168,499.53	0.00	0.00	6,698,601.67
Accounts Payable	2120	0.00	0.00	28.67	0.00	0.00	0.00	1,119,026.86	0.00	1,119,055.53
Judgments Payable	2130	0.00	0.00	0.00	0.00	0.00	0.00	0.00	0.00	0.00
Construction Contracts Payable	2140	0.00	0.00	0.00	0.00	0.00	0.00	0.00	0.00	0.00
Construction Contracts Payable-Retained	2150	0.00	0.00	1,007,707.60	0.00	0.00	0.00	0.00	0.00	1,007,707.60
Matured Interest Payable	2190	0.00	0.00	0.00	0.00	0.00	0.00	0.00	0.00	0.00
Due to Fiscal Agent	2240	0.00	0.00	0.00	0.00	0.00	0.00	0.00	0.00	0.00
Sales Tax Payable	2260	4,387.85	0.00	0.00	0.00	0.00	0.00	0.00	0.00	4,387.85
Estimated Liability Self Insurance	2270	0.00	0.00	0.00	0.00	0.00	0.00	6,191,000.00	1,222,281.25	7,413,281.25
Accrued Interest Payable	2210	0.00	0.00	0.00	0.00	0.00	0.00	0.00	0.00	0.00
Deposits Payable	2220	0.00	0.00	0.00	0.00	0.00	0.00	0.00	0.00	0.00
Due to Other Agencies	2230	4,535,321.37	0.00	0.00	145,561.92	347,108.19	1,068,855.47	0.00	0.00	6,096,846.95
Due to Other Funds	2160	0.00	0.00	0.00	0.00	1.00	16,779,298.85	1,682,784.37	0.00	18,462,084.22
Due to Internal Funds	2162	0.00	0.00	0.00	0.00	0.00	0.00	0.00	0.00	0.00
Deferred Revenue	2410	164,657.61	0.00	0.00	181,818.27	233,694.00	0.00	0.00	0.00	580,169.88
Total Liabilities		10,579,639.37	0.00	1,007,736.27	594,376.96	1,102,669.55	18,026,229.92	8,992,811.23	1,222,281.25	41,525,744.55
FUND BALANCES										
Total Fund Balances	2700	184,028,818.43	29,255,678.73	674,809,697.51	19,745,521.34	0.00	0.00	2,618,788.10	1,579,369.02	912,037,873.13
Total Liabilities and Fund Balances		194,608,457.80	29,255,678.73	675,817,433.78	20,339,898.30	1,102,669.55	18,026,229.92	11,611,599.33	2,801,650.27	953,563,617.68

		General Fund				
The School District of Osceola County						
Revenue & Expenditures - Budget And Actual	Account	Budgeted	Amounts	Actual	Percentage of	
For the Fiscal Year through 02/28/2024	Number	Original	Current	Amounts	Current Budget	
REVENUE						
Federal Direct	3100	750,000.00	750,000.00	463,639.58	61.82%	
Federal Through State	3200	1,500,000.00	1,894,010.00	198,448.49	10.48%	
State Sources	3300	418,930,727.80	406,008,616.80	277,650,805.94	68.39%	
Local Sources	3400	223,049,766.06	224,290,387.78	216,143,940.70	96.37%	
Total Revenues		644,230,493.86	632,943,014.58	494,456,834.71	78.12%	
EXPENDITURES						
Current:						
Instruction	5000	469,000,620.52	457,482,609.09	260,026,003.38	56.84%	
Pupil Personnel Services	6100	34,445,823.18	34,445,823.18	20,283,029.02	58.88%	
Instructional Media Services	6200	5,637,190.97	5,647,190.97	3,429,736.44	60.73%	
Instruction and Curriculum Development Services	6300	20,230,748.87	20,235,748.87	11,624,842.57	57.45%	
Instructional Staff Training Services	6400	6,787,732.32	6,906,104.40	4,108,617.58	59.49%	
Instruction Related Technology	6500	2,492,312.02	2,492,312.02	1,663,772.42	66.76%	
Board	7100	2,020,211.64	2,020,211.64	979,216.54	48.47%	
General Administration	7200	2,338,743.43	2,338,743.43	1,689,267.37	72.23%	
School Administration	7300	32,920,559.90	32,920,559.90	19,521,815.85	59.30%	
Facilities Acquisition and Construction	7400	13,197,519.13	12,234,543.13	10,545,029.09	86.19%	
Fiscal Services	7500	2,754,560.39	2,754,560.39	1,987,950.73	72.17%	
Food Services	7600	552,227.25	574,797.25	340,908.71	59.31%	
Central Services	7700	8,716,474.48	8,791,173.48	6,338,128.41	72.10%	
Pupil Transportation Services	7800	29,660,461.47	29,660,461.47	19,218,362.27	64.79%	
Operation of Plant	7900	54,653,313.58	54,653,204.65	30,818,372.75	56.39%	
Maintenance of Plant	8100	12,791,327.72	12,881,327.72	7,443,239.86	57.78%	
Administrative Tech Services	8200	5,939,088.21	5,939,088.21	3,907,133.62	65.79%	
Community Services	9100	6,777,695.68	6,777,695.68	3,511,146.38	51.80%	
Debt Service	9200	0.00	0.00	0.00	0.00%	
Total Expenditures		710,916,610.76	698,756,155.48	407,436,572.99	58.31%	
Excess (Deficiency) of Revenues Over (Under) Expenditures		(66,686,116.90)	(65,813,140.90)	87,020,261.72		
OTHER FINANCING SOURCES (USES)						
Long-term Debt Proceeds, Sales of Capital Assets, & Loss Recoveries	3700	200,000.00	290,000.00	284,463.72		
Transfers In	3600	26,953,947.00	25,990,971.00	8,076,343.70		
Transfers Out	9700	0.00	0.00	0.00		
Total Other Financing Sources (Uses)		27,153,947.00	26,280,971.00	8,360,807.42		
Net Change in Fund Balances		(39,532,169.90)	(39,532,169.90)	95,381,069.14		
Fund Balances, Prior Year	2800	88,647,749.29	88,647,749.29	88,647,749.29		
Adjustment to Fund Balances	2891					
Fund Balances, Current Year	2700	49,115,579.39	49,115,579.39	184,028,818.43		

		Debt Service Fund				
The School District of Osceola County						
Revenue & Expenditures - Budget And Actual	Account	Budgeted	Amounts	Actual	Percentage of	
For the Fiscal Year through 02/28/2024	Number	Original	Current	Amounts	Current Budget	
REVENUE		Ū				
Federal Direct	3100	2,230,600.00	2,230,600.00	1,116,938.07	50.07%	
Federal Through State	3200	0.00	0.00	0.00	0.00%	
State Sources	3300	415,197.34	415,197.34	0.00	0.00%	
Local Sources	3400	1,035,897.60	1,035,897.60	1,719,212.37	165.96%	
Total Revenues		3,681,694.94	3,681,694.94	2,836,150.44	77.03%	
EXPENDITURES						
Current:						
Instruction	5000	0.00	0.00	0.00	0.00%	
Pupil Personnel Services	6100	0.00	0.00	0.00	0.00%	
Instructional Media Services	6200	0.00	0.00	0.00	0.00%	
Instruction and Curriculum Development Services	6300	0.00	0.00	0.00	0.00%	
Instructional Staff Training Services	6400	0.00	0.00	0.00	0.00%	
Instruction Related Technology	6500	0.00	0.00	0.00	0.00%	
Board	7100	0.00	0.00	0.00	0.00%	
General Administration	7200	0.00	0.00	0.00	0.00%	
School Administration	7300	0.00	0.00	0.00	0.00%	
Facilities Acquisition and Construction	7400	0.00	0.00	0.00	0.00%	
Fiscal Services	7500	0.00	0.00	0.00	0.00%	
Food Services	7600	0.00	0.00	0.00	0.00%	
Central Services	7700	0.00	0.00	0.00	0.00%	
Pupil Transportation Services	7800	0.00	0.00	0.00	0.00%	
Operation of Plant	7900	0.00	0.00	0.00	0.00%	
Maintenance of Plant	8100	0.00	0.00	0.00	0.00%	
Administrative Tech Services	8200	0.00	0.00	0.00	0.00%	
Community Services	9100	0.00	0.00	0.00	0.00%	
Debt Service	9200	38,856,137.97	40,318,037.97	17,143,469.59	42.52%	
Total Expenditures		38,856,137.97	40,318,037.97	17,143,469.59	42.52%	
Excess (Deficiency) of Revenues Over (Under) Expenditures		(35,174,443.03)	(36,636,343.03)	(14,307,319.15)		
OTHER FINANCING SOURCES (USES)						
Long-term Debt Proceeds, Sales of Capital Assets, & Loss Recoveries	3700	0.00	0.00	0.00		
Payment to Escrow Agent	9276	0.00	0.00	0.00		
Transfers In	3600	37,100,945.82	38,562,845.82	14,833,650.14		
Transfers Out	9700	0.00	0.00	0.00		
Total Other Financing Sources (Uses)		37,100,945.82	38,562,845.82	14,833,650.14		
Net Change in Fund Balances		1,926,502.79	1,926,502.79	526,330.99		
Fund Balances, Prior Year	2800	28,729,347.74	28,729,347.74	28,729,347.74		
Adjustment to Fund Balances	2891					
Fund Balances, Current Year	2700	30,655,850.53	30,655,850.53	29,255,678.73		

		Capital Projects Fund				
The School District of Osceola County						
Revenue & Expenditures - Budget And Actual	Account	Budgeted	Amounts	Actual	Percentage of	
For the Fiscal Year through 02/28/2024	Number	Original	Current	Amounts	Current Budget	
REVENUE						
Federal Direct	3100	0.00	0.00	0.00	0.00%	
Federal Through State	3200	0.00	0.00	0.00	0.00%	
State Sources	3300	11,174,146.04	11,239,370.66	6,588,783.57	58.62%	
Local Sources	3400	234,830,255.00	234,830,255.00	159,203,196.85	67.80%	
Total Revenues		246,004,401.04	246,069,625.66	165,791,980.42	67.38%	
EXPENDITURES						
Current:						
Instruction	5000	0.00	0.00	0.00	0.00%	
Pupil Personnel Services	6100	0.00	0.00	0.00	0.00%	
Instructional Media Services	6200	0.00	0.00	0.00	0.00%	
Instruction and Curriculum Development Services	6300	0.00	0.00	0.00	0.00%	
Instructional Staff Training Services	6400	0.00	0.00	0.00	0.00%	
Instruction Related Technology	6500	0.00	0.00	0.00	0.00%	
Board	7100	0.00	0.00	0.00	0.00%	
General Administration	7200	0.00	0.00	0.00	0.00%	
School Administration	7300	0.00	0.00	0.00	0.00%	
Facilities Acquisition and Construction	7400	663,195,806.60	679,962,607.22	130,025,230.37	19.12%	
Fiscal Services	7500	0.00	0.00	0.00	0.00%	
Food Services	7600	0.00	0.00	0.00	0.00%	
Central Services	7700	0.00	0.00	0.00	0.00%	
Pupil Transportation Services	7800	0.00	0.00	0.00	0.00%	
Operation of Plant	7900	0.00	0.00	0.00	0.00%	
Maintenance of Plant	8100	0.00	0.00	0.00	0.00%	
Administrative Tech Services	8200	0.00	0.00	0.00	0.00%	
Community Services	9100	0.00	0.00	0.00	0.00%	
Debt Service	9200	0.00	0.00	0.00	0.00%	
Total Expenditures		663,195,806.60	679,962,607.22	130,025,230.37	19.12%	
Excess (Deficiency) of Revenues Over (Under) Expenditures		(417,191,405.56)	(433,892,981.56)	35,766,750.05		
OTHER FINANCING SOURCES (USES)						
Long-term Debt Proceeds, Sales of Capital Assets, & Loss Recoveries	3700	60,000,000.00	66,750,000.00	70,081,363.00		
Transfers In	3600	0.00	0.00	0.00		
Transfers Out	9700	(64,054,892.82)	(64,553,816.82)	(22,909,993.84)		
Total Other Financing Sources (Uses)		(4,054,892.82)	2,196,183.18	47,171,369.16		
Net Change in Fund Balances		(421,246,298.38)	(431,696,798.38)	82,938,119.21		
Fund Balances, Prior Year	2800	591,871,578.30	591,871,578.30	591,871,578.30		
Adjustment to Fund Balances	2891					
Fund Balances, Current Year	2700	170,625,279.92	160,174,779.92	674,809,697.51		

	[School Nutrition Services			
The School District of Osceola County					
Revenue & Expenditures - Budget And Actual	Account	Budgeted	Amounts	Actual	Percentage of
For the Fiscal Year through 02/28/2024	Number	Original	Current	Amounts	Current Budget
REVENUE					
Federal Direct	3100	0.00	0.00	0.00	0.00%
Federal Through State	3200	32,419,183.00	32,419,183.00	19,441,980.87	59.97%
State Sources	3300	447,000.00	447,000.00	202,770.00	45.36%
Local Sources	3400	2,064,000.00	2,064,000.00	1,855,944.20	89.92%
Total Revenues		34,930,183.00	34,930,183.00	21,500,695.07	61.55%
EXPENDITURES					
Current:					
Instruction	5000	0.00	0.00	0.00	0.00%
Pupil Personnel Services	6100	0.00	0.00	0.00	0.00%
Instructional Media Services	6200	0.00	0.00	0.00	0.00%
Instruction and Curriculum Development Services	6300	0.00	0.00	0.00	0.00%
Instructional Staff Training Services	6400	0.00	0.00	0.00	0.00%
Instruction Related Technology	6500	0.00	0.00	0.00	0.00%
Board	7100	0.00	0.00	0.00	0.00%
General Administration	7200	0.00	0.00	0.00	0.00%
School Administration	7300	0.00	0.00	0.00	0.00%
Facilities Acquisition and Construction	7400	0.00	0.00	0.00	0.00%
Fiscal Services	7500	0.00	0.00	0.00	0.00%
Food Services	7600	47,153,215.89	47,153,215.89	22,038,289.73	46.74%
Central Services	7700	0.00	0.00	0.00	0.00%
Pupil Transportation Services	7800	0.00	0.00	0.00	0.00%
Operation of Plant	7900	0.00	0.00	0.00	0.00%
Maintenance of Plant	8100	0.00	0.00	0.00	0.00%
Administrative Tech Services	8200	0.00	0.00	0.00	0.00%
Community Services	9100	0.00	0.00	0.00	0.00%
Debt Service	9200	0.00	0.00	0.00	0.00%
Total Expenditures		47,153,215.89	47,153,215.89	22,038,289.73	46.74%
Excess (Deficiency) of Revenues Over (Under) Expenditures		(12,223,032.89)	(12,223,032.89)	(537,594.66)	
OTHER FINANCING SOURCES (USES)					
Long-term Debt Proceeds, Sales of Capital Assets, & Loss Recoveries	3700	0.00	0.00	0.00	
Transfers In	3600	0.00	0.00	0.00	
Transfers Out	9700	0.00	0.00	0.00	
Total Other Financing Sources (Uses)		0.00	0.00	0.00	
Net Change in Fund Balances		(12,223,032.89)	(12,223,032.89)		
Fund Balances, Prior Year	2800	20,283,116.00	20,283,116.00	20,283,116.00	
Adjustment to Fund Balances	2891				
Fund Balances, Current Year	2700	8,060,083.11	8,060,083.11	19,745,521.34	

		Other Federal				
The School District of Osceola County						
Revenue & Expenditures - Budget And Actual	Account	Budgeted	Amounts	Actual	Percentage of	
For the Fiscal Year through 02/28/2024	Number	Original	Current	Amounts	Current Budget	
REVENUE						
Federal Direct	3100	3,042,954.94	3,761,771.01	2,014,864.64	53.56%	
Federal Through State	3200	70,315,033.11	77,433,408.26	29,317,240.21	37.86%	
State Sources	3300	0.00	0.00	0.00	0.00%	
Local Sources	3400	0.00	0.00	0.00	0.00%	
Total Revenues		73,357,988.05	81,195,179.27	31,332,104.85	38.59%	
EXPENDITURES						
Current:						
Instruction	5000	49,557,025.91	52,564,265.34	17,661,635.32	33.60%	
Pupil Personnel Services	6100	2,812,189.17	3,575,421.89	1,418,494.05	39.67%	
Instructional Media Services	6200	355,236.67	324,791.60	97,552.61	30.04%	
Instruction and Curriculum Development Services	6300	9,924,396.89	10,882,512.98	5,765,729.24	52.98%	
Instructional Staff Training Services	6400	7,003,515.49	8,925,437.17	3,417,248.15	38.29%	
Instruction Related Technology	6500	85,110.62	90,020.69	60,381.51	67.08%	
Board	7100	0.00	0.00	0.00	0.00%	
General Administration	7200	998,023.05	1,569,964.03	701,039.71	44.65%	
School Administration	7300	3,974.59	28,043.59	11,581.58	41.30%	
Facilities Acquisition and Construction	7400	0.00	0.00	0.00	0.00%	
Fiscal Services	7500	0.00	0.00	0.00	0.00%	
Food Services	7600	0.00	0.00	0.00	0.00%	
Central Services	7700	802,309.18	1,252,012.75	658,347.35	52.58%	
Pupil Transportation Services	7800	178,960.93	332,495.72	84,264.61	25.34%	
Operation of Plant	7900	0.00	3,515.97	0.00	0.00%	
Maintenance of Plant	8100	48,898.85	55,129.62	34,143.67	61.93%	
Administrative Tech Services	8200	31,592.90	32,916.82	20,167.05	61.27%	
Community Services	9100	1,556,753.80	1,558,651.10	1,401,520.00	89.92%	
Debt Service	9200	0.00	0.00	0.00	0.00%	
Total Expenditures		73,357,988.05	81,195,179.27	31,332,104.85	38.59%	
Excess (Deficiency) of Revenues Over (Under) Expenditures		0.00	0.00	0.00		
OTHER FINANCING SOURCES (USES)						
Long-term Debt Proceeds, Sales of Capital Assets, & Loss Recoveries	3700	0.00	0.00	0.00		
Transfers In	3600	0.00	0.00	0.00		
Transfers Out	9700	0.00	0.00	0.00		
Total Other Financing Sources (Uses)		0.00	0.00	0.00		
Net Change in Fund Balances		0.00	0.00	0.00		
Fund Balances, Prior Year	2800	0.00	0.00	0.00		
Adjustment to Fund Balances	2891					
Fund Balances, Current Year	2700	0.00	0.00	0.00		

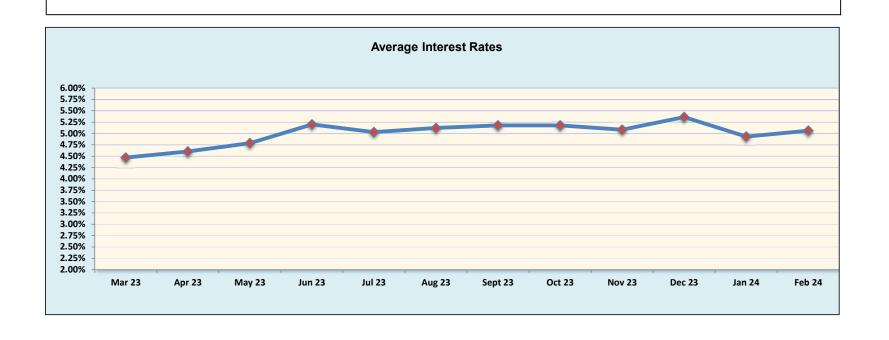
		CARES Act				
The School District of Osceola County						
Revenue & Expenditures - Budget And Actual	Account	Budgeted	Amounts	Actual	Percentage of	
For the Fiscal Year through 02/28/2024	Number	Original	Current	Amounts	Current Budget	
REVENUE						
Federal Direct	3100	47,019.68	47,019.68	47,079.67	100.13%	
Federal Through State	3200	80,030,196.06	80,195,823.52	44,068,826.12	54.95%	
State Sources	3300	0.00	0.00	0.00	0.00%	
Local Sources	3400	0.00	0.00	0.00	0.00%	
Total Revenues		80,077,215.74	80,242,843.20	44,115,905.79	54.98%	
EXPENDITURES						
Current:						
Instruction	5000	64,320,097.07	60,013,000.79	31,921,323.62	53.19%	
Pupil Personnel Services	6100	1,038,514.03	2,795,144.43	1,948,685.58	69.72%	
Instructional Media Services	6200	68,807.13	431,030.93	322,731.93	74.87%	
Instruction and Curriculum Development Services	6300	456,111.76	1,435,311.20	1,146,321.09	79.87%	
Instructional Staff Training Services	6400	4,357,470.42	6,817,295.69	3,557,985.31	52.19%	
Instruction Related Technology	6500	6,626,112.02	4,660,324.60	3,258,717.64	69.92%	
Board	7100	0.00	0.00	0.00	0.00%	
General Administration	7200	1,442,318.77	1,048,183.39	697,003.53	66.50%	
School Administration	7300	0.00	327,701.22	327,701.22	100.00%	
Facilities Acquisition and Construction	7400	19,820.00	14,220.00	0.00	0.00%	
Fiscal Services	7500	150,000.00	0.00	0.00	0.00%	
Food Services	7600	0.00	0.00	0.00	0.00%	
Central Services	7700	314,354.75	590,693.77	293,262.11	49.65%	
Pupil Transportation Services	7800	855,852.18	1,140,381.70	260,837.00	22.87%	
Operation of Plant	7900	424,917.74	478,931.62	84,906.23	17.73%	
Maintenance of Plant	8100	0.00	0.00	0.00	0.00%	
Administrative Tech Services	8200	2,839.87	490,623.86	296,430.53	60.42%	
Community Services	9100	0.00	0.00	0.00	0.00%	
Debt Service	9200	0.00	0.00	0.00	0.00%	
Total Expenditures		80,077,215.74	80,242,843.20	44,115,905.79	54.98%	
Excess (Deficiency) of Revenues Over (Under) Expenditures		0.00	0.00	0.00		
OTHER FINANCING SOURCES (USES)						
Long-term Debt Proceeds, Sales of Capital Assets, & Loss Recoveries		0.00	0.00	0.00		
Transfers In	3600	0.00	0.00	0.00		
Transfers Out	9700	0.00	0.00	0.00		
Total Other Financing Sources (Uses)		0.00	0.00	0.00		
Net Change in Fund Balances		0.00	0.00	0.00		
Fund Balances, Prior Year	2800	0.00	0.00	0.00		
Adjustment to Fund Balances	2891					
Fund Balances, Current Year	2700	0.00	0.00	0.00		

	[Health Insurance			
The School District of Osceola County					
Revenue & Expenditures - Budget And Actual	Account	Budgeted		Actual	Percentage of
For the Fiscal Year through 02/28/2024	Number	Original	Current	Amounts	Current Budget
REVENUE					
Federal Direct	3100	0.00	0.00	0.00	0.00%
Federal Through State	3200	0.00	0.00	0.00	0.00%
State Sources	3300	0.00	0.00	0.00	0.00%
Local Sources	3400	65,250,000.00	65,250,000.00	41,234,007.64	63.19%
Total Revenues		65,250,000.00	65,250,000.00	41,234,007.64	63.19%
EXPENDITURES					
Current:					
Instruction	5000	0.00	0.00	0.00	0.00%
Pupil Personnel Services	6100	0.00	0.00	0.00	0.00%
Instructional Media Services	6200	0.00	0.00	0.00	0.00%
Instruction and Curriculum Development Services	6300	0.00	0.00	0.00	0.00%
Instructional Staff Training Services	6400	0.00	0.00	0.00	0.00%
Instruction Related Technology	6500	0.00	0.00	0.00	0.00%
Board	7100	0.00	0.00	0.00	0.00%
General Administration	7200	0.00	0.00	0.00	0.00%
School Administration	7300	0.00	0.00	0.00	0.00%
Facilities Acquisition and Construction	7400	110,000.00	110,000.00	0.00	0.00%
Fiscal Services	7500	0.00	0.00	0.00	0.00%
Food Services	7600	0.00	0.00	0.00	0.00%
Central Services	7700	0.00	0.00	0.00	0.00%
Pupil Transportation Services	7800	0.00	0.00	0.00	0.00%
Operation of Plant	7900	0.00	0.00	0.00	0.00%
Maintenance of Plant	8100	0.00	0.00	0.00	0.00%
Administrative Tech Services	8200	0.00	0.00	0.00	0.00%
Community Services	9100	0.00	0.00	0.00	0.00%
Debt Service	9200	0.00	0.00	0.00	0.00%
Proprietary Expenses	9900	65,480,000.00	65,480,000.00	48,045,591.49	73.37%
Total Expenditures		65,590,000.00	65,590,000.00	48,045,591.49	73.25%
Excess (Deficiency) of Revenues Over (Under) Expenditures		(340,000.00)	(340,000.00)	(6,811,583.85)	
OTHER FINANCING SOURCES (USES)					
Long-term Debt Proceeds, Sales of Capital Assets, & Loss Recoveries		0.00	0.00	0.00	
Transfers In	3600	0.00	0.00	0.00	
Transfers Out	9700	0.00	0.00	0.00	
Total Other Financing Sources (Uses)		0.00	0.00	0.00	
Change in Net Assets		(340,000.00)	(340,000.00)	(6,811,583.85)	
Net Assets, Prior Year	2800	9,430,371.95	9,430,371.95	9,430,371.95	
Adjustment to Net Assets	2891				
Net Assets, Current Year	2700	9,090,371.95	9,090,371.95	2,618,788.10	

		Casualty Loss			
The School District of Osceola County					
Revenue & Expenditures - Budget And Actual	Account	Budgeted	Amounts	Actual	Percentage of
For the Fiscal Year through 02/28/2024	Number	Original	Current	Amounts	Current Budget
REVENUE					
Federal Direct	3100	0.00	0.00	0.00	0.00%
Federal Through State	3200	0.00	0.00	0.00	0.00%
State Sources	3300	0.00	0.00	0.00	0.00%
Local Sources	3400	8,180,000.00	8,180,000.00	2,890,000.00	35.33%
Total Revenues		8,180,000.00	8,180,000.00	2,890,000.00	35.33%
EXPENDITURES					
Current:					
Instruction	5000	0.00	0.00	0.00	0.00%
Pupil Personnel Services	6100	0.00	0.00	0.00	0.00%
Instructional Media Services	6200	0.00	0.00	0.00	0.00%
Instruction and Curriculum Development Services	6300	0.00	0.00	0.00	0.00%
Instructional Staff Training Services	6400	0.00	0.00	0.00	0.00%
Instruction Related Technology	6500	0.00	0.00	0.00	0.00%
Board	7100	0.00	0.00	0.00	0.00%
General Administration	7200	0.00	0.00	0.00	0.00%
School Administration	7300	0.00	0.00	0.00	0.00%
Facilities Acquisition and Construction	7400	0.00	0.00	0.00	0.00%
Fiscal Services	7500	0.00	0.00	0.00	0.00%
Food Services	7600	0.00	0.00	0.00	0.00%
Central Services	7700	0.00	0.00	0.00	0.00%
Pupil Transportation Services	7800	0.00	0.00	0.00	0.00%
Operation of Plant	7900	0.00	0.00	0.00	0.00%
Maintenance of Plant	8100	0.00	0.00	0.00	0.00%
Administrative Tech Services	8200	0.00	0.00	0.00	0.00%
Community Services	9100	0.00	0.00	0.00	0.00%
Debt Service	9200	0.00	0.00	0.00	0.00%
Proprietary Expenses	9900	8,180,000.00	8,180,000.00	3,473,260.38	42.46%
Total Expenditures		8,180,000.00	8,180,000.00	3,473,260.38	42.46%
Excess (Deficiency) of Revenues Over (Under) Expenditures		0.00	0.00	(583,260.38)	
OTHER FINANCING SOURCES (USES)					
Long-term Debt Proceeds, Sales of Capital Assets, & Loss Recoveries	3700	0.00	0.00	0.00	
Transfers In	3600	0.00	0.00	0.00	
Transfers Out	9700	0.00	0.00	0.00	
Total Other Financing Sources (Uses)		0.00	0.00	0.00	
Change in Net Assets		0.00	0.00	(583,260.38)	
Net Assets, Prior Year	2800	2,162,629.40	2,162,629.40	2,162,629.40	
Adjustment to Net Assets	2891				
Net Assets, Current Year	2700	2,162,629.40	2,162,629.40	1,579,369.02	

Investment Summary February 2024

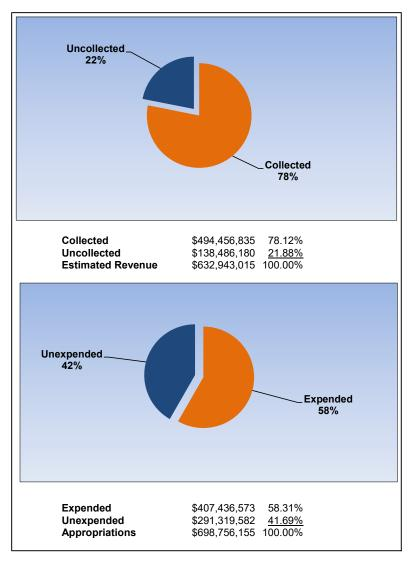
	Aı	Interest Rate	
Cash Equivalents:			
State Board of Administration (SBA) Florida Prime	\$ 259,658,729		5.55%
Florida PALM	\$ 19,537,976		5.46%
Money Market	\$ 608,054		4.79%
Total Cash Equivalents		\$ 279,804,759	
Investments:			
Sinking Fund (QSCB)	\$ 28,075,871		2.47%
Investment - Surplus	\$ 258,566,602		4.79%
Investment-FIT	\$ 173,711,863		5.11%
SBE Debt Service (CO&DS) Fund	\$ 19,751		1.01%
Total Investments		\$ 460,374,087	
Total/Average - Cash Equivalents and Investments		\$ 740,178,846	5.06%

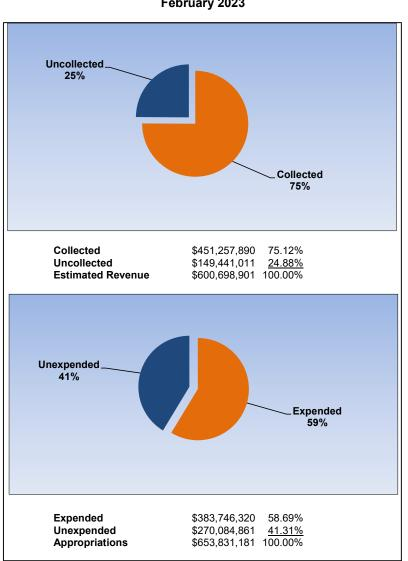


General Fund

February 2024

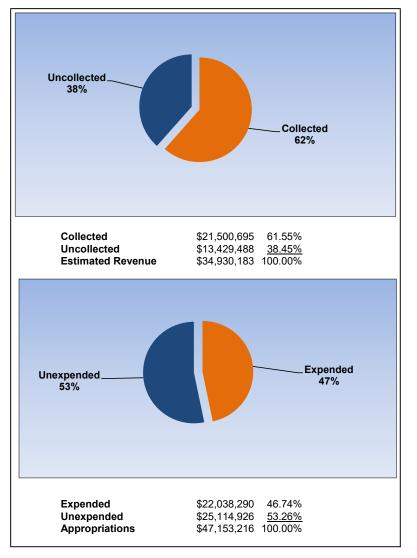
February 2023

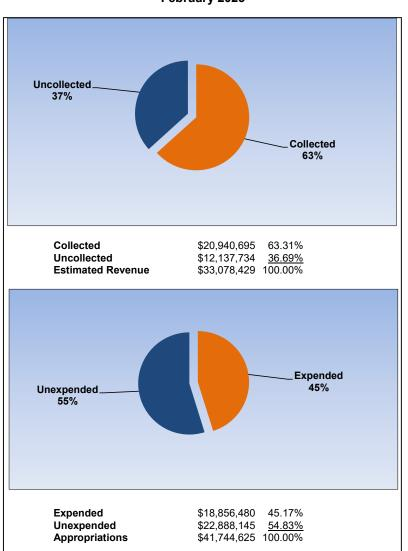




School Nutrition Services

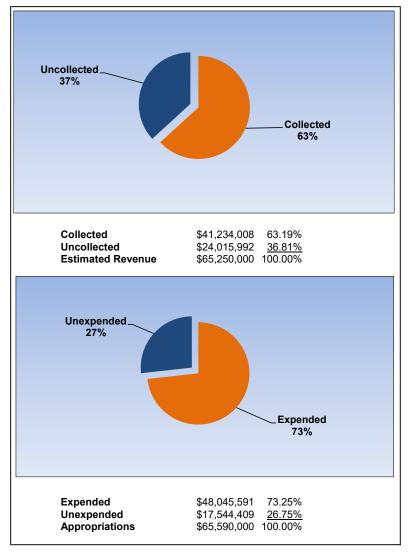
February 2024 February 2023

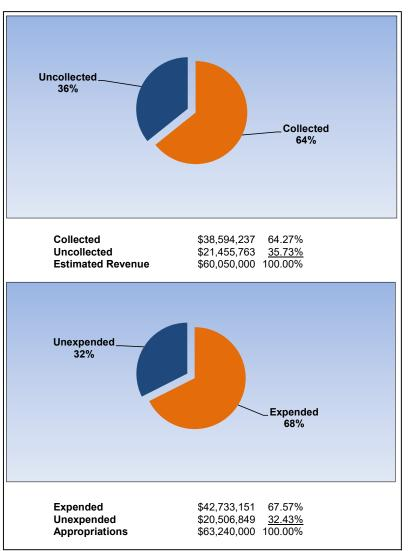




Health Insurance Fund

February 2024 February 2023





Property Casualty Loss Fund

February 2024 February 2023

